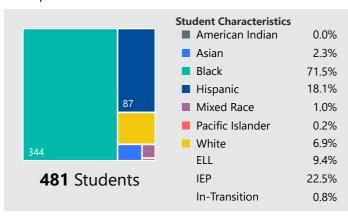


2018-19 school year Comprehensive school

Paseo Academy of Fine & Performing Arts





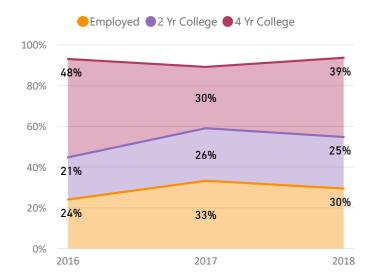






Graduate Success

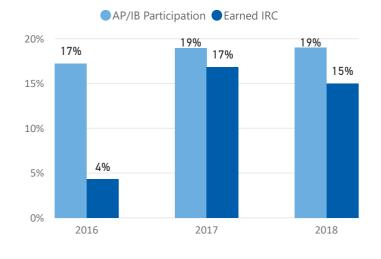
Post-Grad Placement follows up on graduates from the previous school year 180 days after graduation.



College & Career Readiness

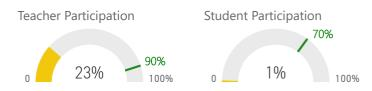
AP/IB Participation: measures the percent of graduates who completed AP or IB classes.

Earned IRC: measures the percent of CTE graduates who earned industry recognized credentials.



School Climate

The KCPS Stakeholder Survey allows students in grades 3-12 and all teachers to share their perspectives on essential conditions for learning. School participation in this survey is critical.





OSS Per Capita

11.9

Number of OS suspensions per 100 students. Non-OSS Students

92%

Students who were not OS suspended during the school year.

Student Mobility



Churn Rate

28.5

Number of transfers in or out per 100 students enrolled.

Stable Students

88%

Students enrolled in building for entire school year.

Student Attendance

Proportional Attendance

Weighted measure based on student hours with a 90/90 target.

Chronic Absenteeism

Students who miss 10% or more of enrolled school days per year.

