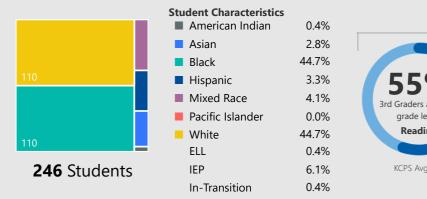


2018-19 school year

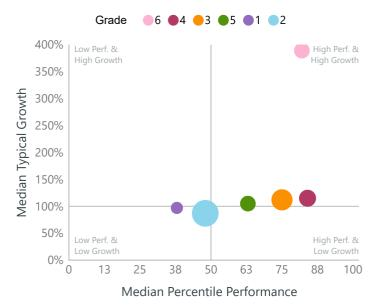
Border Star Montessori



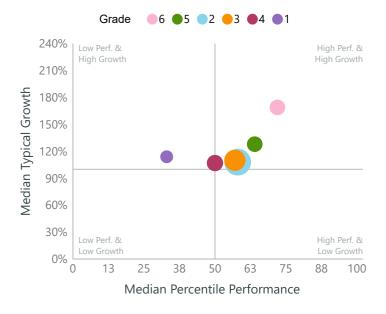


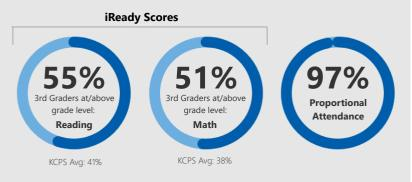
Academic Success

iReady Reading Growth and Performance by Grade



iReady Math Growth and Performance by Grade





School Climate

The KCPS Stakeholder Survey allows students in grades 3-12 and all teachers to share their perspectives on essential conditions for learning. School participation in this survey is critical.



Discipline

Student Mobility

OSS Per Capita

1.7

Number of OS suspensions per 100 students.

Churn Rate

10.2

Rate of transfers as compared to total students.

Student Attendance

Proportional Attendance

Weighted measure based on student hours with a 90/90 target.

Chronic Absenteeism

Students who miss 10% or more of enrolled school days per year.

Stable Students

87%

Non-OSS Students

99%

Students who were not

OS suspended during

the school year.

Students enrolled in building for entire school year.

