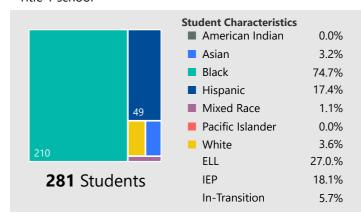


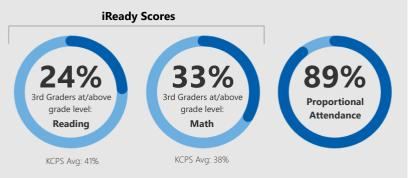
Wendell Phillips

2018-19 school year Title 1 school

Elementary

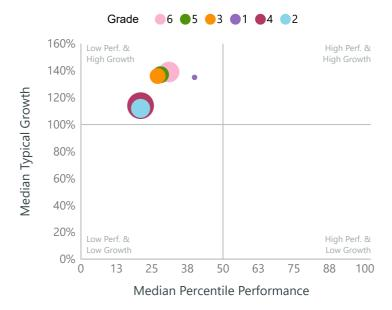






Academic Success

iReady Reading Growth and Performance by Grade



School Climate

The KCPS Stakeholder Survey allows students in grades 3-12 and all teachers to share their perspectives on essential conditions for learning. School participation in this survey is critical.



Discipline



OSS Per Capita

0.5

Number of OS suspensions per 100 students. Non-OSS Students

100%

Students who were not OS suspended during the school year.

iReady Math Growth and Performance by Grade



Student Mobility



Churn Rate

61.0

Number of transfers in or out per 100 students enrolled.

Stable Students

65%

Students enrolled in building for entire school year.

Student Attendance

Proportional Attendance

Weighted measure based on student hours with a 90/90 target.

Chronic Absenteeism

Students who miss 10% or more of enrolled school days per year.

