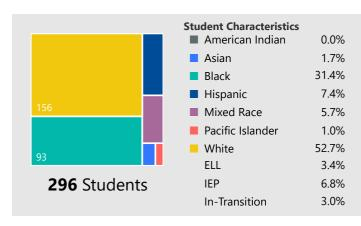


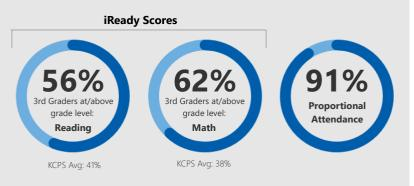
2018-19 school year

Hale Cook

Elementary

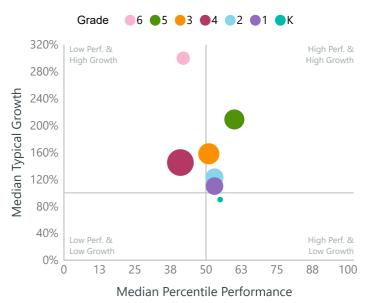






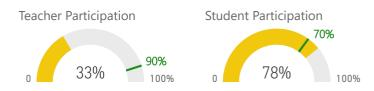
Academic Success

iReady Reading Growth and Performance by Grade



School Climate The KCPS Stakehold

The KCPS Stakeholder Survey allows students in grades 3-12 and all teachers to share their perspectives on essential conditions for learning. School participation in this survey is critical.



Discipline



OSS Per Capita

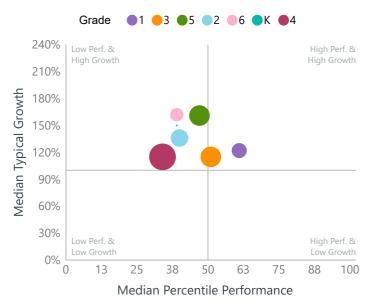
8.6

Number of OS suspensions per 100 students. Non-OSS Students

95%

Students who were not OS suspended during the school year.

iReady Math Growth and Performance by Grade



Student Mobility



Churn Rate

57.2

Rate of transfers as compared to total students.

Stable Students

76%

Students enrolled in building for entire school year.

Student Attendance

Proportional Attendance

Weighted measure based on student hours with a 90/90 target.

Chronic Absenteeism

Students who miss 10% or more of enrolled school days per year.

