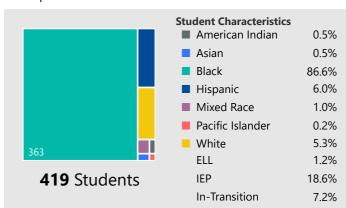



2018-19 school year Comprehensive school

CentralMiddle School

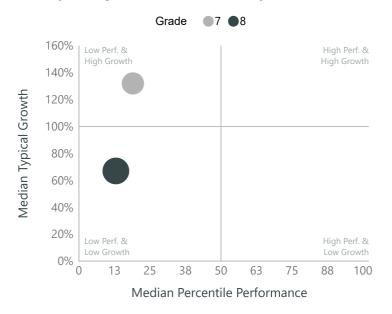




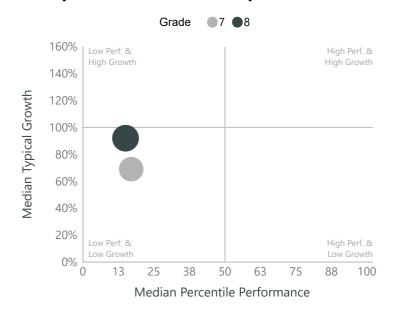


Academic Success

iReady Reading Growth and Performance by Grade



iReady Math Growth and Performance by Grade



School Climate

The KCPS Stakeholder Survey allows students in grades 3-12 and all teachers to share their perspectives on essential conditions for learning. School participation in this survey is critical.





OSS Per Capita 127.4

Number of OS suspensions per 100 students. Non-OSS Students

58%

Students who were not OS suspended during the school year.

Student Mobility



Churn Rate

79.2

Number of transfers in or out per 100 students enrolled.

Stable Students

42%

Students enrolled in building for entire school year.

Student Attendance

Proportional Attendance

Weighted measure based on student hours with a 90/90 target.

Chronic Absenteeism

Students who miss 10% or more of enrolled school days per year.

